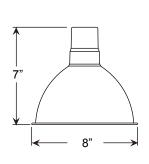
Specifications D608



Weight: 1.0 lb

Project: . Fixture Type: _ Quantity:

Customer:

Specifications







Material:

RLM shades are constructed of heavy duty spun aluminum. Wall back plate and ballast housing are cast aluminum. All fasteners are stainless steel. Inside of shade is reflective white finish for all colors except galvanized paint finish. Screw hardware may not match

Glass:

Choice of clear, frosted or prismatic glass.

Medium Base Socket, 100w Maximum or

Approximately 12" of pull wire extends from fixure. Additional pull wire provided for post mount arms and wall mounts.

Certifications: Cord mounts are UL Listed for dry locations. Arm mount, stem mount and wall mount are

Finish:

A polyester powder coat high quality finish is electro-statically applied and baked at 430° for exceptional durability and color retention. Products undergo an intensive five-step cleansing and pretreatment process for

Marine grade finish provides superior salt, humidity and UV protection. This coating humidity and UV protection. This coating withstands up to 3000 hours of continuous salt spray, comes with a 5-year warranty and is available in either a textured or gloss surface.

Modifications:

Consult factory for custom or modified designs.

D608 100w Max Medium Base

2ST6 2ST12 2ST18

2ST24 2ST36 2ST48

2ST60 2ST72 2ST96

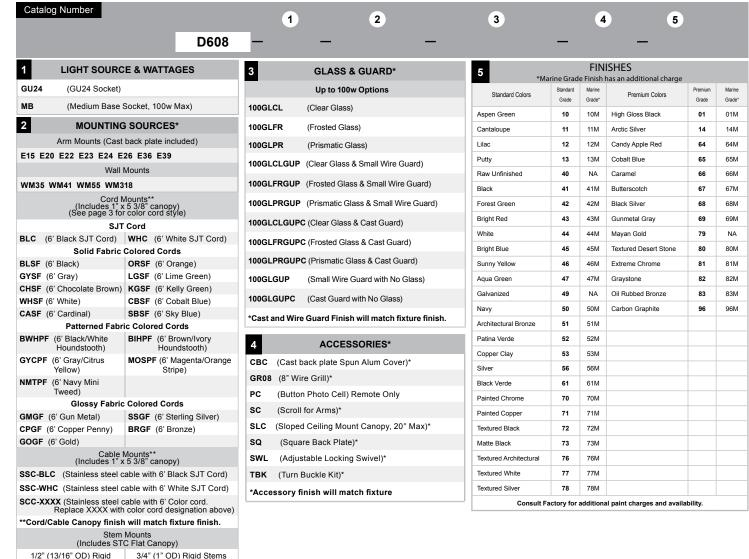
*Arm mount, Wall mount or Stem finish will match fixture finish.

3ST6 3ST12 3ST18

3ST24 3ST36 3ST48

3ST60 3ST72 3ST96

Catalog Logic	D608				CBC - 72
	Style	Light Source	Mounting Source	Glass & Guards	Accessories Finish

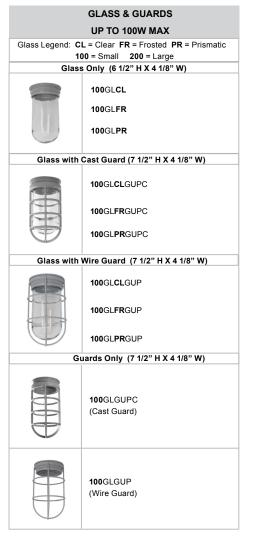


See www.ANPlighting.com for complete fixture warranty

WARRANTY

Project:	
Fixture Type:	Quantity:
Customer:	









Project: _____ Quantity: _____ Customer: _____

All fabric Color Cords are three conductor, 1/4" diameter





